

THE LEADING INTERNATIONAL CANCER IMMUNOTHERAPY CONFERENCE IN EUROPE

11th ImmunoTherapy of Cancer Conference April 3 - 5, 2025 • Munich, Germany











SCIENTIFIC PROGRAMME



WELCOME TO ITOC11!

The 11th ImmunoTherapy of Cancer Conference (ITOC11) held from April 3 - 5, 2025 is a European meeting providing a global platform for translational research in the field of immuno-oncology as well as a forum for discussion of early clinical translation and to address its unique challenges.

ITOC11 is organised by the WMA GmbH in scientific cooperation with the ITOC Association, the Tumor Centre in Munich (TZM), the German Cancer Consortium (DKTK), the CECOG Academy, the CAHON, the Wolfgang Wilmanns Stiftung as well as the Comprehensive Cancer Center Munich (CCCM) in Munich.

The main goal of the series of ITOC conferences is to provide a unique platform for discussions where all those dedicated to the immunotherapy of cancer can exchange their knowledge and latest findings to advance the oncology drug development and delivery.





See you there!





ITOC11 COMMITTEES

ITOC11 Conference President

Michael von Bergwelt (LMU, CCC, DKTK, Munich, Germany)

ITOC11 Chairmen of the Scientific Committee


- Sebastian Kobold (Ludwig-Maximilians-Universität, Munich, Germany)
- Volkmar Nuessler (TZM, Munich, Germany)

ITOC11 Scientific Committee

- Niroshana Anandasabapathy (Weill Cornell New York, NY, United States)
- Michael Bergmann (Medical University Vienna, Austria)
- Mascha Binder (Universitätsspital Basel, Switzerland)
- Tanja D. de Gruijl (Cancer Center Amsterdam, The Netherlands)
- Alexander Eggermont (Cancer Center Amsterdam, The Netherlands)
- Ulrich Jäger (Medical University of Vienna, Austria)
- Sebastian Kobold (Ludwig-Maximilians-Universität, Munich, Germany)
- Volkmar Nuessler (Munich, Germany)
- Johanna Olweus (Institute for Cancer Research, University of Oslo, Norway)
- Chong-Xian Pan (Harvard Medical School, Boston, MA, United States)
- Pedro Romero (Translational Tumor Immunology Group, University of Lausanne, Switzerland)
- José Saro (CMO LCB-Novimmune, Switzerland)
- Stefani Spranger (Koch Inst. for Integrative Cancer Research at MIT, Cambridge, MA, United States)
- Marion Subklewe (Ludwig-Maximilians-Universität, Munich, Germany)
- Eric Tartour (Hopital Européen Georges-Pompidou, Paris, France)
- Christoph Zielinski (Medical University of Vienna, Austria)

ITOC Association Board Members

- Sebastian Kobold (Ludwig-Maximilians-Universität, Munich, Germany)
- Volkmar Nuessler (Munich, Germany)
- Michael von Bergwelt (LMU, CCC, DKTK, Munich, Germany)
- Christoph Zielinski (Medical University of Vienna, Austria)





THURSDAY, APRIL 3, 2025

OF	
08.30	Registration Opens
09.30 - 09.40	Welcome Addresses: Michael von Bergwelt, Munich, Germany & Stefan Endres, Munich, Germany
09.40 - 11.10 Chair: Christoph Zie	Plenary Session 1: Tumor Immunology Inside: Novel Players elinski, Vienna, Austria & Niroshana Anandasabapathy, New York, NY, United States
09.40 – 10.10	01.01. Neutrophils in cancer Béatrice Zitti, Geneva, Switzerland
10.10 – 10.40	01.02. Dendritic cells as orchestrators of cancer immunity Niroshana Anandasabapathy, New York, NY, United States
10.40 – 11.10	01.03. Tregs in the cancer environment Eliane Piaggio, Paris, France
11.10 - 11.40	Coffee Break
11.40 - 13.10 Chair: Lucie Hein:	Plenary Session 2: Expect the Unexpected: Factors Influencing Immune Therapies zerling, Munich, Germany & Tanja de Gruijl, Amsterdam, Netherlands
11.40 - 12.10	02.01. The influence of circadian rhythm on IO agent efficacy Christoph Scheiermann, Geneva, Switzerland
12.10 - 12.40	02.02. Androgen influence on immunotherapy Megan Ruhland, Portland, OR, United States
12.40 - 13.10	02.03. Local production of glucocorticoids in cancer and its therapeutic relevance Matthew Taves, Bethesda, MD, United States
13.10 - 13.20	Company Pitch - see page 12
13.20 - 15.00	Lunch & Poster Viewing
15.00 - 17.00 Chair: Andrea Schm	Plenary Session 3: New Targets and New Leads nidts, Munich, Germany & Pedro Romero, Lausanne, Switzerland
15.00 - 15.30	03.01. Proteostatic Stress Response as Novel Opportunity for Cancer Immunotherapy Zihai Li, Columbus, OH, United States
15.30 - 16.00	03.02. MultiOmics in pushing the frontiers in understanding the tumor microenvironment: Single cell resolution imaging Matteo Iannacone, Milan, Italy
16.00 – 16.15	03.03. KLK4 cleaves CXCR3 chemokines and confers immune escape and resistance to cancer immunotherapy Tobias Dreyer, Munich, Germany
16.15 – 16.30	03.04. Exploring immunotherapy resistance in primary and metastatic oral cancer using organoid technology Lili Szabó, Würzburg, Germany
16.30 – 16.45	03.05. Targeting PD-1 with self-delivering RNAi: preclinical advances and ongoing clinical evaluation in intratumoral Immunotherapy Melissa Maxwell, Marlborough, United States
16.45 – 17.00	03.06. Neoadjuvant chemoradiotherapy with ipilimumab and nivolumab in rectal cancer (CHINOREC): A prospective randomized, open-label, multicenter, phase II clinical trial Michael Bergmann, Vienna, Austria
17.00 - 18.00 Chair: Juliane Wal	Plenary Session 4: Polyspecific Antibody Derivatives Iz, Tübingen, Germany & Michael Bergmann, Vienna, Austria
17.00-17.30	04.01. TCR and TCR mimetics x CD3 bispecific antibodies: Expand the reach of antibodies to intracellular targets José Saro Suarez, Geneva, Switzerland
17.30-18.00	04.02. Bispecific gamma-delta T-cell engagers (Gammabodies) against cancer Hans van der Vliet, Amsterdam, The Netherlands
18.00 - 20.00	Networking Event and Poster Viewing (at the venue)



FRIDAY, APRIL 4, 2025



08.30 – 09.30 Plenary Session 5: Pro and Con: Local vs Systemic Immunotherapy

Chair: Mascha Binder, Basel, Switzerland & Niels Halama, Heidelberg, Germany

08.30 - 09.00	05.01. Pro-local immunotherapies	
U0.5U — U9.UU	US.UT. Pro-local immunotherables	,

Louisa von Baumgarten, Munich, Germany

09.00 – 09.30 05.02. Pro systemic immunotherapy

Mascha Binder, Basel, Switzerland

09.30 - 10.30 Plenary Session 6: Playing with the Devil: Nociception in Cancer Immunotherapy

Chair: Louisa von Baumgarten, Munich, Germany & Martin Kerschensteiner, Munich, Germany

09.30 – 10.00 06.01. Triggering alpha2adrenergic receptors for tumor rejection

Jingjing Zhu, Louvain, Belgium

10.00 – 10.30 06.02. Neuro-immune regulation of ILC function in anti-tumor immunity

Camilla Jandus, Geneva, Świtzerland

10.30 - 11.00 Coffee Break

11.10 - 12.30 Plenary Session 7: Immune Monitoring - Omics Technology

Chair: Carolin Mogler, Munich, Germany & Jürgen Ruland, Munich, Germany

11.00 – 11.30 07.01. Spatial profiling of the immune contexture in cancer: a novel translational way to attack 'cold' tumors

Niels Halama, Heidelberg, Germany

11.30 – 12.00 07.02. Resolving the HLA-ligandome in cancer

Juliane Walz, Tübingen, Germany

12.00 – 12.30 07.03. Liquid immunotranscriptomics-derived biomarkers for monitoring response to immunotherapy in

metastatic cancer

Pedro Romero, Lausanne, Switzerland

12.30 - 13.00 Satellite Symposium - see page 13

Chair: Sebastian Kobold, Munich, Germany

13.00 – 14.30 Lunch & Poster Viewing

14.30 – 15.15 Plenary Session 8: ITOC 11 Lifetime Achievement Award

Chair: Sebastian Kobold, Munich, Germany & Michael von Bergwelt, Munich, Germany

Advancing Cancer Therapy: From Cancer Immunoediting to Personalized Cancer Vaccines Robert D. Schreiber, St. Louis, MO, United States

15.15 - 16.30 Plenary Session 9: Advancing Cancer Vaccines

Chair: Eric Tartour, Paris, France & Chong Xian Pan, Boston, MA, United States

15.15 – 15.45 09.01. Neoantigen selection in tumor and lessons from flu

Paul G. Thomas, Memphis, TN, United States

15.45 – 16.15 09.02. Dysfunctional translation generates aberrant, immunogenic peptides

Tanja de Gruijl, Amsterdam, The Netherlands

16.15 – 16.30 09.03. Preliminary immunogenicity results from the dose escalation phase of a first-in-human study of the

mRNA-based cancer vaccine CVGBM in patients with newly diagnosed MGMT-unmethylated glioblastoma

Sandra Lazarro, Tübingen, Germany

16.30 - 17.00 Coffee Break





FRIDAY, APRIL 4,2025

17.00 - 18.00 Plenary Session 10: Young Researcher Session (from submitted abstracts)

Chair: Stefan Endres, Munich, Germany & Ralf Jungmann, Munich, Germany

17.00 – 17.15	10.01. CD44v6-specific CAR-NK cells: a novel approach to precision medicine in bladder cancer Iris Lodewijk, Madrid, Spain
17.15 – 17.30	10.02. Targeting CSF1R+ myelo-monocytic cells enhances CAR-T cell response in B cell lymphoma David Stahl, Cologne, Germany
17.30 – 17.45	10.03. Immunosensitizing effect of TLR agonist combination for the treatment of cold tumors Thomas Morin, Dijon, France
17.45 – 18.00	10.04. Adapter P329G-directed CAR T cells for modular targeting of lung cancer Sophia Stock, Munich, Germany
18.00 - 19.00	Poster Viewing with Presenters
19.15	ITOC 11 Conference Dinner



SATURDAY, APRIL 5, 2025




08.00 – 09.00 Plenary Session 11: What Cellular Therapies Need to Work Chair: Hendrik Poeck, Regensburg, Germany & Roland Ullrich, Cologne, Germany				
08.00 - 08.30	11.01. The role of preconditioning in T cell therapy Michal Besser, Tel Aviv, Israel			
08.30 - 09.00	11.02. The role of myeloid cells in CAR T cell failure Camille Bigenwald, Villejuif, France			
09.00 – 10.30 Chair: Marion Su	Plenary Session 12 Engineering novel Cellular Immunotherapies bklewe, Munich, Germany & Dirk Busch, Munich, Germany			
09.00 - 09.30	12.01. Novel targets of TCR therapies Johanna Olweus, Oslo, Norway			
09.30 – 10.00	12.02. Adoptive Cell Therapy, ways to enhance them Sabine Heitzeneder, Stanford, CA, United States			
10.00 – 10.30	12.03. RORing cancer with novel CAR T cells Michael Hudecek, Würzburg, Germany			
10.30 – 11.00	Coffee Break			
11.00 – 12.30 Chair: Ulrich Jäge	Plenary Session 13: Advancing Cellular Therapies with Combinations er, Vienna, Austria & Johanna Olweus, Oslo, Norway			
11.00 – 11.30	13.01. CLDN6-specific CAR-T cells plus amplifying RNA vaccine in relapsed or refractory solid tumors Andreas Mackensen, Erlangen, Germany			
11.30 – 12.00	13.02. Targeting TGFbeta-activated kinase-1 activation in microglia to reduce neurotoxicities of CAR T cell therapies Robert Zeiser, Freiburg, Germany			
12.00 – 12.15	13.03. Ablation of FAS confers allogeneic CD3- CAR T cells with resistance to rejection by T cells and natural killer cells Silvia Menegatti, Suresnes, France			
12.15 – 12.30	13.04. Silencing BRD4 to increase NK cell activity for adoptive cell therapy: a novel self-delivering RNAi approach Melissa Maxwell, Marlborough, United States			
12.30 – 12.45	13.05. Autocrine glucocorticoid signaling in hormonally active cancers induces antigen expression for CAR-T cell therapy Marc Schauer, Würzburg, Germany			

12.45 – 13.15 Plenary Session 14: Best Poster Awards & Closing Remarks

Chair: Sebastian Kobold, Munich, Germany & Michael von Bergwelt, Munich, Germany

13.15 - 14.15 Lunch & Farewell





POSTER PRESENTATIONS

Poster Session 1 | Tumor Immunology

P01.01. - P01.03 Withdrawn

P01.04. Sensitivity of different cell lines to NK cell lysis Vladimir Jurisic, Kragujevac, Serbia

P01.05. IOMX-0675, a LILRB1/LILRB2 cross-specific antibody that reprograms the tumor microenvironment to trigger potent anti-tumor activity

Stefan Bissinger, Martinsried, Germany

P01.06. ICMT inhibition as a targeted approach for increasing MHC-I expression and blocking immune evasion in ovarian cancer Ruigian Zhang, Hong Kong, Hong Kong

P01.07. The Role of PP2Ac in Regulating Immune Evasion in High Grade Serous Ovarian Cancer Xin HE, Hong Kong, Hong Kong

P01.08. PVR-CD226 interaction regulates IL-10 production during human T cell differentiation Ester Lozano, Barcelona, Spain

P01.09. Fas-L mediated death of activated intratumoral T cells drives secondary resistance to Treg depletion in cancer Chen Qing, London, United Kingdom

P01.10. Promoter methylation facilitates escape from specific immune responses against tumor-associated antigens across cancer types and can be overcome by demethylating agents

Martin Thelen, Cologne, Germany

P01.11. Withdrawn

P01.12. Impact of glutamate metabolism and its inhibition on melanoma development and immune cells Patrizia Stoitzner, Innsbruck, Austria

P01.13. SECN-15: An antisense oligonucleotide-based approach to target expression of Neuropilin-1 induces anti-tumor activity in vivo and boosts efficacy of checkpoint inhibitors

Andre Maaske, Planegg, Germany

P01.14. Intracellular and extracellular biochemical functions of V-domain Ig-containing suppressor of T cell activation are regulated by crucial factors of tumour microenvironment Vadim Sumbayev, Chatham Maritime, United Kingdom

P01.15. Prostanoid-insensitive chimeric antigen receptor modified T cells mediate therapeutic efficacy in solid cancer models Lisa Gregor, Munich, Germany

P01.16. GDF-15 inhibition overcomes treatment resistance to platinum-based chemoimmunotherapy Neha Vashist, Planegg-Martinsried, Germany

P01.17. Characterization of Neutrophil Subpopulations in Pancreatic Cancer Through a High-Dimensional Surface Marker Screen Nilofer Abdul Razak, Gräfelfing, Germany

P01.18. Withdrawn





POSTER PRESENTATIONS

Poster Session 2 | Mode of action of Immune Therapies

P02.01. Developing new and effective strategies for adoptive T- cell therapy in pediatric gliomas Or Zohar, Tel Aviv, Israel

P02.02. The Influence of Fecal Supernatants from Melanoma Patients on CAR T Cell Cytotoxicity and Immune Modulation Ying Wang, München, Germany

P02.03. Artificial targets for functional characterization of CAR T cells Borgelt, Bergisch Gladbach, Germany

P02.04. Developing T cell bispecific antibodies with reduced-affinity anti-CD3 binders for a potent, efficacious, and low-cytokine response

Omar Abdelmotaleb, Schlieren, Switzerland

P02.05. GDF-15 neutralization enhances T cell infiltration in solid tumor models Arman Oner, Munich, Germany

P02.06. Chimeric VSV-NDV mediates a multifaceted immune response in solid cancers which is enhanced by expression of highaffinity soluble PD-1 Jennifer Altomonte, Munich, Germany

P02.07. The combination of a STING agonist and IL15 efficiently reverses the immunosuppressive tumor microenvironment in a complex primary human organoid model Daphni Ammon, Vienna, Austria

Poster Session 3 | New Targets and New Leads

P03.01. Generation and characterization of recombinant Vpx coupled to cell penetrating peptides Selin Aidin, Munich, Germany

P03.02. The prognostic role of glycodelin through the interaction with the tumor microenvironment in NSCLC Lisa Strotmann, Heidelberg, Germany

P03.03. Granulopoiesis and thrombopoiesis aberrantly synergize in cancer to promote tumor progression Bojan Smiljanov, Munich, Germany

P03.04. Targeting CXCR4: Implications for Clonal Dynamics and MRD Assessment in Acute Myeloid Leukemia Enise Ceran, Heidelberg, Germany

P03.05. scFv-dependent anti-tumor efficacy of CAR-T cells targeting novel antigens in Acute Myeloid Leukemia Shifaa Abdin, Heidelberg, Germany

P03.06. EGFL7, an angiogenic factor, induces immunosuppression in malignant glioma Sukrit Mahajan, Dresden, Germany

Poster Session 4 | Polyspecific Antibody Derivatives

P04.01. CSF1R-targeting T cell engaging bispecific antibodies for Acute Myeloid Leukemia treatment Thomas Janert, München, Germany





POSTER PRESENTATIONS

Poster Session 6 | Cancer Vaccines

P06.01. Survivin-based vaccine induces durable tumor regression when integrated with specific sequential antiangiogenic and immune checkpoint therapies

Fanny Méjean, Paris, France

P06.02. Enhancing Cancer Immunotherapy through Synthetic Biology: A Novel Heterologous Prime-Boost Strategy Ilaria Esposito, Roma, Italy

Poster Session 7 | Young Researcher Session

P07.01. Modular targeting of acute myeloid leukemia with anti-P329G adapter CAR T cells Sophia Stock, Munich, Germany

P07.02. Pembrolizumab associated to chemotherapy in solid tumor: A retrospective study about 11 cases Meryem Boudjerda, Constantine, Algeria

P07.03. A20 as a novel immune checkpoint in KRAS-driven lung adenocarcinoma Monika Homolya, Vienna, Austria

P07.04. Mantle Cell Lymphoma in sight: development of anti-R0R1 CAR T-cell therapy, andenhancement of its safety profile by iCasp9 suicidal gene expression

Madalina Nistor, Cluj-Napoca, Romania

P07.05. Overcoming endothelial cell anergy by VEGFR2 inhibition to enhance CAR T cell response in aggressive B cell lymphoma Lilli Schlözer, Cologne, Germany

Poster Session 8 | Cellular Therapies (including combinations)

P08.01. A combinatorial therapy for bladder cancer: epigenetic inhibitor and CAR-NK cells Lucia Morales, Madrid, Spain

P08.02. Adoptive cell therapy with Cytokine-Induced Killer cells armed with immunotools against HER-2 expressing breast cancer.

Ngo Hieu, Padova, Italy

P08.03. Eliminating operator errors in Flow analytics: dried reagents and fully automated flow gating provide fast and robust CAR T cell analytics

Cesar Evaristo, Bergisch Gladbach, Germany

P08.04. Impact of variability of CD4+/CD8+ T cell ratios on the functional properties of CAR T cell products Cesar Evaristo, Bergisch Gladbach, Germany

P08.05. Dried antibody cocktails are setting the benchmark for fast and robust CAR T cell flow cytometric analysis Borgelt, Bergisch Gladbach, Germany

P08.06. Optimizing promoter systems to enhance cytokine response in CAR T cells for tumor therapy Lisa Steger, Erlangen, Germany

P08.07. Evaluation of CAR T cell function in advanced 3D heterospheroid models reveals monocyte-dependent protection against cancer cell killing

Natasha Madsen, Hørsholm, Denmark

P08.08. Withdrawn

P08.09. Robust ex-vivo expansion of tumour-infiltrating lymphocytes from ovarian cancer biopsies using dendritic cells derived from the leukemic cell line DCOne

Satwinder Kaur Singh, Stockholm, Sweden





SCIENTIFIC INFORMATION

Projection and Technical Setting

PowerPoint is the only communication tool available in the session hall. Overhead projection, slide projection or flipcharts are not available.

- Speakers are kindly asked to observe that only the computer provided by the venue may be used for showing your presentations. PowerPoint presentations can be checked and handed in at the speakers' preview desk or uploaded via USB Stick in the lecture room directly.
- All PowerPoint presentations should be checked/handed in at least 2 hours before the session starts.
- If you are doing more than one speech during the congress, you may upload all your presentations at the same time and they will be sent to the session hall at the time of your session.
- The PowerPoint handling and distribution system is optimized for MS PowerPoint 2007 (Office 2007) and "*.pdf" (Adobe Acrobat)-files. The uploading of "DVD-Movies" is not supported.
- The supported data media is USB-Memory Key. You may want to carry a second key as a back-up in case there is any insoluble technical problem. All needed files (including the movie files!) have to be saved on the data media. Presentations can also be taken off speakers notebooks at the Preview centre.
- The fonts that are used in the presentations should be "Latin-based fonts". If the speaker needs special fonts, they should be stored as "embedded fonts" with the presentation (File -> save as "name of presentation" and under "tools" ->save options mark the checkbox "embed True type fonts" and select "embed all characters").
- When using mathematical symbols please use these which are available under Latin fonts (unicode or DOS: Western Europe). These can be shown without any problems in Office 2007.
- As format for embedded movies "MPEG2 movies" are preferred (but can also be *.avi, *.wmv). If Codecs are used, the Code package DIVx in the current version, which can be found under www.divx.com, should be chosen.
- Presentations should be saved as "*.ppt", "*.pptx" (= PowerPoint) or "*.pps", *.ppsx" (=PowerPoint Slideshow) file and movies as separate files on the data media.
- The computers and projectors will be set up and optimised for resolution ratio 16:9.
- These guidelines should be seen as a matter of improving the effectiveness of the preview system and in consequence also the speakers comfort.

Speaking Time

The chairpersons will be strict in allowing no more than the time allotted to presentations and discussions following the presentations. Remember to allow some time for the changeover of speakers and chairperson's introduction, and for questions and discussion.

Commercial Disclosure information

Authors are requested to disclose possible conflicts of interest on the first slide. A conflict of interest is any situation in which a speaker or immediate family members have interests, and those may cause a conflict with the current presentation. Conflicts of interest do not preclude the delivery of the talk, but should be explicitly declared. These may include financial interests (e.g. owning stocks of a related company, having received honoraria, consultancy fees), research interests (research support by grants or otherwise), organisational interests and gifts.





COMPANY PITCH

Moleculent

Thursday, April 3, 2025

13.10 - 13.20 hrs

Presenter: Jeroen Aerts, Solna, Sweden





SATELLITE SYMPOSIUM




Friday, April 4, 2025 12.30 - 13.00 hrs Gilead Satellite Symposium

Phase 2 Study: Efficacy and Safety of Axicabtagene Ciloleucel in 2L PMBCL in Germany

Clinical and translational aspects of the PRIME CAR Study with axi-cel for 2L PMBCL

 Speaker: Dr. Imke Karsten University Hospital Münster, Germany

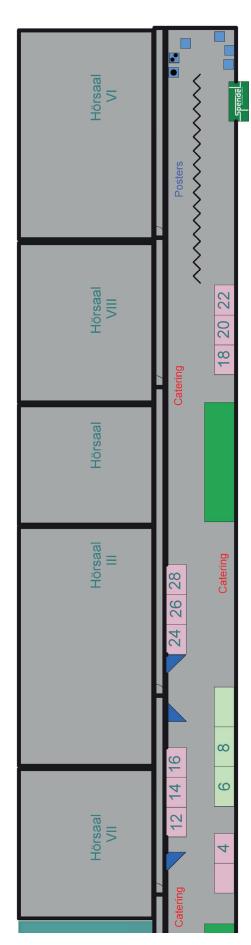




Level 2

11th ImmunoTherapy of Cancer Conference April 3 - 5, 2025 Munich, Germany Organiser: WMA GmbH










EXHIBITORS

EXHIBITOR	STAND #
MedChem Express	4
Beckman Coulter	6
Proteome Sciences	8
Omics Empower	12
Bio-trend CliniSciences	14
Miltenyi Biotec	16
Bio-Techne	18
Vicinity	20
Vectorbuilder	22
Janvier Labs	24
Akoya	26
AID GmbH	28





ORGANIZER | SPONSORSHIP | EXHIBITION MATTERS

WMA GmbH

Conference & Society Management

- Contact: Catherine Tomek
- E-mail: itoc@wma.co.at
- Tel.: +43 1 405 13 83 18
- Website: www.wma.co.at

CONFERENCE VENUE

Klinikum der Universität München Campus Großhadern Lecture Room 3 Marchioninistrasse 15 80336 Munich, Germany



HOW TO REACH THE VENUE - IMPORTANT INFORMATION

The underground line between Implerstraße and Großhadern Hospital is currently being renovated. The refurbishment will enter its second phase from 10 March 2025, meaning that there will be no underground service in the direction of Großhadern Hospital. Both underground lines (U3 and U6) will run to Fürstenried West instead. Although there will be an bus service between Brudermühlstraße and Großhadern Hospital, we recommend travelling to Fürstenried West and then taking bus 56 to the 'Klinikum Ost' stop. From there you can either walk through the main entrance of the hospital on the first floor (Besucherstraße) to the very back of the auditorium wing, or you can change at the same stop to bus 266 in the direction of Planegg and take another stop (Klinikum Nord) - directly opposite the main entrance of the auditorium wing.

There will also be an bus service between Großhadern Hospital and the S-Bahn station 'Donnersberger Brücke'. However, you can also take bus 56 from the 'Pasing' S-Bahn/train station in the direction of Fürstenried West and get off at the 'Kinikum Ost' station.

A further hurdle, which was announced only a week ago for immediate effect, is that the access around the hospital between the underground station 'Klinikum Großhadern' and the main entrance to the hospital is closed until the end of the year.

We therefore strongly recommend travelling via Klinikum Ost (main entrance to the hospital) and/or Klinikum Nord (main entrance to the lecture theatre wing).

Cancellations and Refunds

Registration fees may be refunded if written cancellation has been received as follows:

until December 16, 2024: 50% refund after December 16, 2024: no refund

The cancellation will not be effective until a written acknowledgement from the Congress Office is received. In the case of over-payment or double payment, refund requests must be made in writing and sent to the Congress Office by e-mail. No refunds will be granted for unattended events or early termination of attendance, in case of cancellation of speakers or any other incidents during the conference, which are beyond the control of the conference organisers.

No exceptions to the refund policy can be made, including health or family issues. By registering for ITOC11, participants agree that neither the organising committee nor the Congress Office assume any liability whatsoever.

Certificate of Attendance

Confirmations of attendance will be issued electronically after the conference to all registered participants after completion of an online survey.

Accreditation

The 11th ImmunoTherapy of Cancer Conference, Munich, Germany (April 3 - 5, 2025) has been submitted for continuing medical education credit points by the Bavarian State Chamber of Physicians | Bayerische Landesärzte-kammer (BLAEK).





Badges

For security reasons, badges will be checked upon access of the conference areas. Delegates are therefore requested to wear their badge at all times during the conference.

Catering

- Coffee breaks and the welcome reception have been scheduled in the exhibition area. Exact times are listed in the programme overview.
- Lunch tickets had to be pre-ordered and cannot be purchased onsite.

Currency

The official currency of Germany is the Euro (EUR).

Exhibition

The exhibition is held on level 2 next to the main lecture room hall 3.

Entrance is free for registered delegates but limited to healthcare professionals, press and exhibitors.

Insurance

By registering to the ITOC11, participants agree that neither the organising committee nor the congress office assume any liability whatsoever. Participants are requested to make their own arrangements for health and travel insurance. The conference fee does not include insurance.

Language & Translation

The official language of the conference is English. No simultaneous translation is provided.

Liability

In registering for ITOC11 participants agree that neither the organising committee nor the congress office assume any liability whatsoever. Participants are requested to make their own arrangements in respect of health and travel. Furthermore, the organisers cannot assume any liability for changes in the programme due to external or unforeseen circumstances and force majeure.

Opening hours of the registration desk

April 3, 2025: 08.30 - 18.00 hrs CET April 4, 2025: 07.45 - 18.30 hrs CET April 5, 2025: 07.30 - 13.15 hrs CET

Registration Details

Registration Fees in EUR (all fees include 19% German VAT)

	Early Bird	From February 11, 2025	From March 11, 2025	
	until February 10, 2025	to March 10, 2025	and On-Site	
Academia	EUR 465,-	EUR 565,-	EUR 665,-	
Junior Participant ⁽¹⁾	EUR 115,-	EUR 145,-	EUR 190,-	
Industry	EUR 765,-	EUR 865,-	EUR 965,-	
Press / Media	no fee	no fee	no fee	

⁽¹⁾ The "Junior Participant" registration is available for Students under 35 years of age. Please provide a copy of a student ID at the moment of your registration.

Payments were to be made without charges to the beneficiary.

Any bank charges will be claimed.

Please be informed that onsite payment by creditcard is preferred.





What is covered by the registration fee?

- Admission to all scientific sessions
- Admission to all poster sessions
- Admission to the exhibition
- Abstract book and programme
- Coffee Breaks
- Welcome Reception

Twitter

The 11th ImmunoTherapy of Cancer Conference is present on Twitter @ITOCconference. We invite you to follow us on Twitter and to engage and discuss with your colleagues.

Photographs, Video-Streaming, etc.

The Organiser may without the further consent of the participants use and release pictures and videos taken during the Conference for reports of the Conference and/or in future marketing materials. By registering to this conference attendees agree that photographs or sound or video recordings taken during the conference that could include recognizable images or voices of those in attendance may be posted on the conference website. All recordings are treated sensitively and discreetly. Names will not be published. The Conference is held in a public space, therefore we do not prohibit participants, exhibitors, sponsors, or news organisations from photographing, video or audiotaping some Conference activities. The organiser reserves the right to use images taken at the Conference with your photograph and/or likeness on social media and/or in future marketing materials. The organiser is NOT responsible for individual attendee's use of your image or likeness.

Policies

ITOC11 is accessible to all registered delegates. Children and members of the public are not permitted in the exhibition area or any room hosting an industry activity. In addition, the ITOC11 conference asks delegates and faculty to refrain from taking children and accompanying adults to any sessions or practical demonstrations. In the event that children are required to enter the conference centre, they should be supervised by an adult at all times and observe the restrictions that apply to limited access areas. In the event that a member of public is invited to participate in the ITOC11 conference scientific programme, they should be accompanied by a qualified healthcare professional or ITOC11 representative observing the ITOC11 restrictions where appropriate.

Poster Removal

The organisers cannot assume any liability for loss or damage of posters displayed in the poster area. **Posters that were not removed** on Saturday, April 5, 2025 between 11.00 - 12.00hrs will be discarded and will neither be kept nor mailed to the author after the meeting.

Safety - Crime

Visitor safety is generally adequate, like in any other major European city. You can walk everywhere using common sense. Pick pocketing in heavily visited tourist zones or in public transport lines might be a concern. Unfortunately experience has shown that some basic precautionary measures should always be kept in mind in any city:

- Do not carry important items like flight tickets, passports etc. with you when visiting the conference or strolling through the city, leave them in the hotel safe during your stay. Rather carry a Xerox copy of your passport or an identity card with you.
- Try not to carry all documents, money, credit cards and other essential items and valuables in one bag. If it is lost or stolen, everything will be gone and might be difficult to replace on short notice, especially passports and visa to return to your country of residence.
- Take off your name badge when leaving the conference venue, it will make you easily identifiable as a tourist.

Smoking Policy

ITOC11 is a "No-smoking-Conference".





Social Media Policy

ITOC11 Isupports the use of social media around its conferences and events in order to network with colleagues and friends attending the meeting. Please do however respect the ITOC11 social media guidelines, including the following:

DOs:

- Follow ITOC11 on Twitter (@ITOCconference) and use the meeting hashtag to follow the latest updates and join in the conversation about the conference.
- You may tweet about content of the talks, unless the speaker explicitly asks you not to share either the entire talk or specific details or slides.
- · Communicate in a respectful and considerate way, and show your criticism in a fair, constructive and professional manner.
- Do remember that people who will read your postings or tweets are not necessarily professionals, but also patients, policymakers, members of the media, and the general public.

DON'Ts:

- The use of photography in oral and poster sessions at the ITOC11 conferences is allowed, unless indicated differently by the author on one or all of their slides or their poster. Hence posting pictures or videos of presentations (in parts or as a whole) carrying a "no picture" symbol on any social media platform, blogs, or websites, etc., is strictly prohibited.
- Do not capture or redistribute data presented at conferences as this may jeopardise the subsequent publication of the data in a scientific journal. Powerpoint presentations marked with a "no picture" symbol must not be photographed under any circumstances.

 Do respect journal embargo policies and the work of your colleagues!
- Refrain from engaging in personal attacks or showing rude behaviour.
- Offensive and disrespectful behaviour, sales-oriented, self-promoting, or otherwise inappropriate comments will not be tolerated.
- · Participants should not post copyrighted or trademarked material or material protected by other intellectual property rights.

The views and opinions posted on ITOC11's social media do not necessarily reflect the views, opinions, or policies of the ITOC association, its Board or membership. The ITOC reserves the right to remove comments it deems to be inappropriate.

Staff

If you should have any questions, the congress staff will be pleased to help you.

Networking Events

Networking & Poster Viewing

Day: Thursday, April 4, 2025

Time: 18.00 hrs

Location: exhibition G poster area of the conference venue No fee for registered participants, but registration is mandatory!

Conference Dinner

Day: Friday, April 4, 2025

Time: 19.15 hrs

Location: Restaurant "Haderner Augustiner" Contribution towards expenses EUR 70,-Event for registered participants ONLY!

Tickets had to be pre-ordered.

WiFi

Free WiFi (Bayern WLAN) is available for participants throughout the conference venue



For further general infromation, please also see www.itoc-conference.eu





EUR 3.800,-























EUR 3.800,-







Moleculent







EUR 3.000.-







VectorBuilder

EUR 3.000,-



EUR 2.200,-



Partnerin der Krebsforschung EUR 3.000,-





SAVE THE DATES!

Mark your calendars and save the dates for the

12th ImmunoTherapy of Cancer Conference in 2026! March 12 - 14, 2026

Join us as we convene once again to advance research, foster collaboration, and drive innovation in the field of cancer immunotherapy. Get ready to connect with leading experts, explore cutting-edge discoveries, and shape the future of cancer treatment.

Stay tuned for more details on the 2026 conference that promises to inspire, educate, and propel us closer to our shared goal of conquering cancer through immunotherapy.

#ITOC2026 #Immunotherapy #SaveTheDate

